Maxi & Combi Window Awnings

Retractable drop arm window awning systems







The Maxi and Combi retractable window awning from Sunair® is the ideal solution for complete solar control and privacy in your home or business. The awnings can be lowered to any position to provide as little or as much sunlight as you want. With a traditional awning flair the awning fabric when not in use is rolled up and protected by an optional hood or cassette.

- Reduced cooling costs.
- Filter or block sunlight & glare through window.
- Fully retractable, eliminating seasonal storage of awnings.
- Can be lowered like a shade to create privacy.
- Manual or motorized with remote control available.
- Hundreds of fabric colors to choose from.



Awnings in normal down position



Awnings lowered 160° for privacy

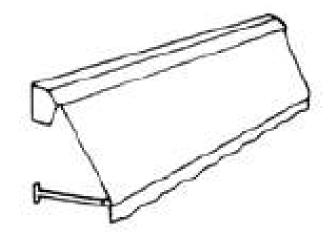


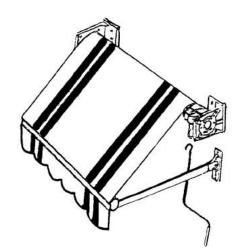


MAXI Retractable window awning

The Maxi window awning is designed for residential and commercial applications and is typically wider than 10 ft. The system utilizes the same roller tube and front bar as our Lateral Arm systems. The arm is designed with a heavy-duty internal spring system. Manual gear operation is standard while hood and motors are optional.

| Туре | Standard Frame Colors | Standard Widths | Standard Projections | Recommended Applications | Recommended Fabrics |
|--|-----------------------------|-----------------|---------------------------|----------------------------------|--|
| Large Drop Arm Window Awning Retractable | 9 standard Sunair colors | Through 24' | 2'4", 3'4", 4'6", 5'8" | Large Window, Porch, Storefronts | Sunbrella, Tempotest / Para, Sattler, & Recasens |







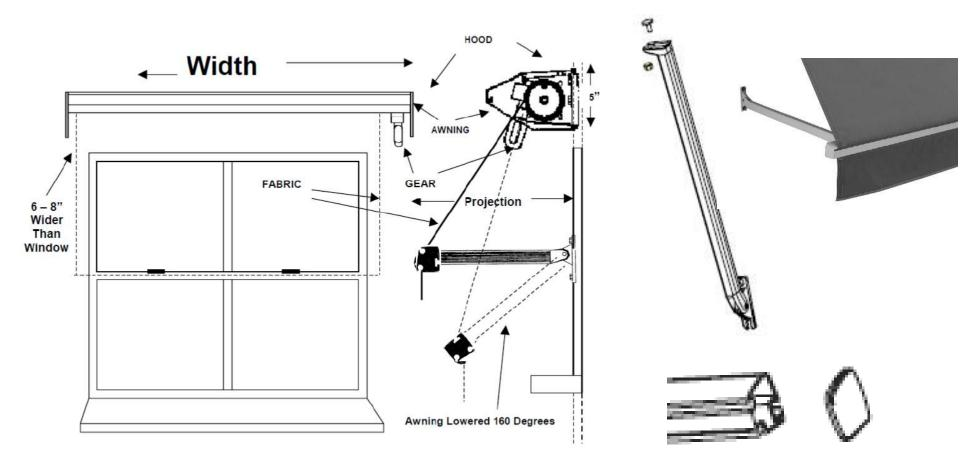
MEASURING MAXI AWNINGS:

WIDTH:

The width ordered is the measurement from one end of the bracket to the other end of bracket and should include an extra 6 – 8" on each side of the window for proper coverage. The actual fabric is always 4" less than the awning width ordered (see illustration below), and the optional hood is always 1" longer than the awning width.

PROJECTION:

When measuring the projection of the awning take the view from the window into consideration. When the awning is extended in normal position the view should not be obstructed. The projection of the awning should be equal to half the height of the window. The awning will extend down 160 degrees for more privacy and protection from late afternoon sun. Minimum projection available is 15". For complete information please read the installation manual.

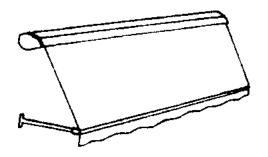





COMBI Retractable window awning

The Combi window awning is designed for residential and commercial applications up to 12 ft. wide. The system has a small integrated cassette. The arm is designed with a an internal spring system. Manual gear operation is standard while motors are optional.

| Туре | Standard Frame Colors | Standard Widths | Standard Projections | Recommended Applications | Recommended Fabrics |
|--|-----------------------------|-----------------|----------------------------------|---|---|
| Small Drop Arm Window Awning Retractable | 9 standard Sunair colors | Through 12' | 2' , 2'4", 2'8", 3', and 3'4" | Small Windows And Porch openings, | Sunbrella, Tempotest / Para, Sattler, & Recasens |

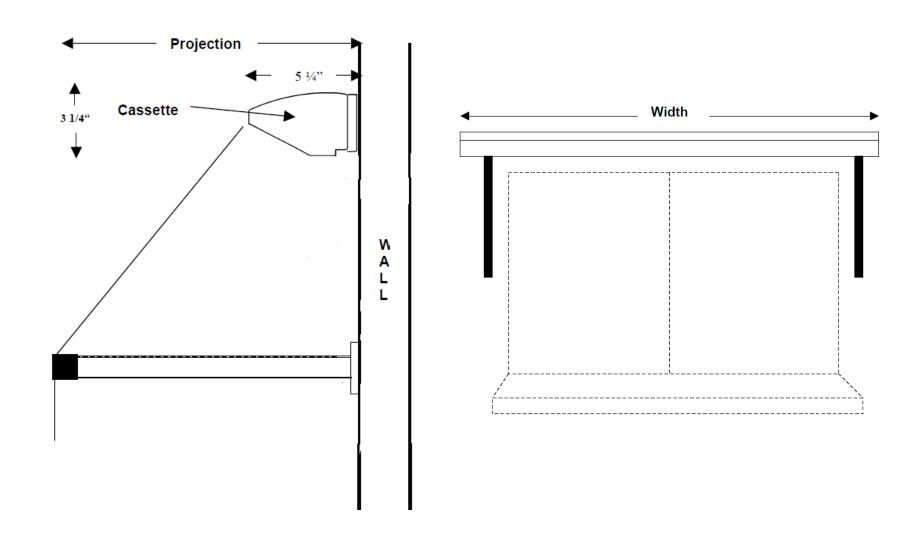






MEASURING COMBI AWNINGS:

The recommended width for Combi is the window plus 6-8" on each side of glass for proper coverage. The recommended projection is half the height of the window. The cassette housing is $3\frac{1}{4}$ " high. The awnings can easily be mounted on to any type of wall or window casing. If mounting the awning on the casing or right above the window, make sure the window does not interfere with the awning or valance when the window is opened. The Combi comes standard with a manual gear mechanism, but can be fitted with an optional motor (See Somfy motor options and controls).



FRAME COLORS (STANDARD)

Awnings & Screens*

*Note: See each model technical page for available frame colors.



NOTE: All these colors except Green Ral 6005 and Desert Sand / Ivory are "super durables" which offer better durability compared with standard polyesters powders.

SUPAIR ®

AWNINGS & SOLAR SCREENS

NOTE: ACTUAL FRAME COLOR MAY VARY FROM DIGITAL IMAGES







2021

ACRYLIC FABRIC COLLECTION



Fabric covers sewn with Tenara thread.





5 Forest Green



7 Moss Green



8 Medium Green



11 Red



12 Yellow




13 Ocean Blue



14 Toast



15 White



24 Black



33 Forest Green / White



35 Red / White




37 Yellow / White



47 Brown / Stone




52 Tan




53 Pale Peach



73 Burgundy








5396/97 Charcoal Tweed Stripe 5397/97 Grey / Black Graduated

5398/107 Carbon Blue Blend

5398/930 Dune / Brown Striped





739/701 Sage / Beige Fancy



769/75 Cream / Blue Fancy



782/14 Beige Classic Solid



873/151 Dune Tweed



873/2 Textured Cocoa



939/94 Grey Elite Stripe



940/5 Green Elite Stripe



947/14 Pale / Beige Classic



949/91 Brown Beige Classic



950/24 Grey / Charcoal Classic



951/92 Grey / Navy Classic



967/926 Grey/Charcoal Elite



968/426 Terracotta Cream Fancy



97/84 Plum



986/106 Textured Beige

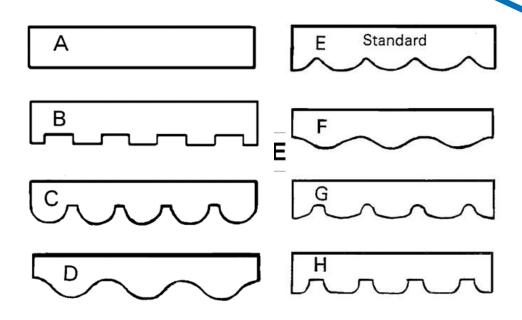


986/15 Textured Lt. Grey



986/727 Textured Pebble Grey

BINDING





Standard valance styles are listed here. Some styles may vary depending on the pattern and where the stripes fall. If a custom valance is required, include a well-dimensioned sketch with the order as well as instructions on style. Our standard valance is "E", if no valance style is specified, we use "E".

BINDING COLORS



Colori e numerazioni sono identici alle tinte unite del Tempotest ; Coloris et numEration sont les mímes que les unis du Tempotest

Colours and colour references correspond exactly to the Tempotest plains range ; Die Farben bzw. die Farbnummer stimmen mit den Tempotest Uni-Farben , berein

Colores y numeraciÛn son iquales que los lisos del Tempotest




SOLIDS • TWEEDS • BLOCK STRIPES • FANCY STRIPES • GRADUATED STRIPES

| Pattern | Description | Pattern | Description | Pattern | Description |
|------------------|----------------------------|---------------------|---|----------|---------------------------|
| 5 7 | Forest Green Moss Green | 407/14 407/16 | Toast Classic Tweed Moss Classic Tweed | 5406/52 | Coriander Tweed |
| 8 | Medium Green | 407/16 | Green Classic Tweed | 5406/94 | Textured /Desert Beige |
| 11 | Red | 407/6 | Green Tweed | 5407/107 | Charcoal / Stone Tweed |
| 12 | Yellow | 407/79 | Pepper Grey | 5407/15 | Textured Silk Grey |
| 13 | Ocean Blue | 407/926 | Grey Classic Tweed | 5407/17 | Sky Tweed |
| 14 | Toast | 4215/15 | Textured Tan | 5407/52 | Sesame Tweed |
| 15 | White | 5000/57 | Cocoa Stripe | 5407/94 | Desert Grey Tweed |
| 24 | Black | 5001/1 | Green Graduated | 633/79 | Grey / Black Fancy |
| 33 | Forest Green / White | 5001/13 | Blue Graduated | 634/51 | Grey / Natural Fancy |
| 35 | Red / White | 5001/7 | Moss Graduated | 634/97 | Green / Tan Fancy |
| 37 | Yellow / White | 5001/73 | Burgundy / Grey Graduated | 635/11 | Cranberry / Natural Fancy |
| 47 | Brown / Stone | 5009/1 | Beige / Tan Stripe | 636/10 | Grey / Blue Graduated |
| 52 | Tan | 5009/14 | Brown / Tan Stripe | | |
| 53 | Pale Peach | 5011/11 | Brick / Natural Fancy | 636/12 | Yellow Graduated |
| 73 | Burgundy | 5011/57 | Tan / Brown Fancy | 636/14 | Brown Elite Stripe |
| 75 | Navy Blue | 5011/7 | Tan / Green Fancy | 636/5 | Green/ Beige Fancy |
| 79 | Grey | 5071/7 | Natural / Moss Graduated | 636/84 | Terracotta Graduated |
| 81 | True Brown | 5072/86 | Brown / Stone Fancy | 638/5 | Green / Grey Fancy |
| 84 87 | Dark Terracotta | 5118/62 5144/14 | Yellow/White Fancy | 639/99 | Tan / Natural Fancy |
| 101 | Fancy Blue Elite Toast | 5167/11 | Pastel / Natural Fancy | 641/10 | Blue / Beige Fancy |
| 102 | Cappuccino | 5167/11 | Red / Grey Fancy Blue / Grey Fancy | 727/15 | Textured Medium Grey |
| 106 | Toffee | 5167/5 | Green / Grey Fancy | 739/701 | Sage / Beige Fancy |
| 107 | Textured Dark Grey | 5173/12 | Yellow / Grey Stripe | 769/75 | Cream / Blue Fancy |
| 242 | Grey / White | 5304/15 | Rose / Grey Fancy | 782/14 | Beige Classic Solid |
| 426 | Terracotta | 5347/58 | Grey / Wheat Multi | 873/151 | Dune Tweed |
| 439 | Dark Grey / White | 5347/79 | Platinum Grey Multi | | |
| 809 | Cream / Green | 5348/58 | Beige / Wheat Multi | 873/2 | Textured Cocoa |
| 878 | Beige / White Speckled | 5348/79 | Grey / Slate Multi | 939/94 | Grey Elite Stripe |
| 926 | Taupe Classic Solid | 5349/106 | Brown Cream Stripe | 940/5 | Green Elite Stripe |
| 931 | Green / Cream Wide | 5349/930 | Beige / Brown Classic | 947/14 | Pale / Beige Classic |
| 969 | Grey Fancy Stripe | 5369 | Charcoal / Brown | 949/91 | Brown / Beige Classic |
| 1101 | Beige / Stripe Fancy | 5370 | Beige / Grey | 950/24 | Grey / Charcoal Classic |
| 1120 | Brown / Beige Fancy | 5371/727 | Grey / Black Stripe | 951/92 | Grey / Navy Classic |
| 1150 | Rust / Green Multi | 5374 | Smoke / Grey Stripe | 967/926 | Grey / Charcoal Elite |
| 116/15 | Medium Blue / White | 5396/78 | Green Tweed Stripe | 968/426 | Terracotta Cream Fancy |
| 1243 | Yellow Multi | 5396/930 | Hazelnut Stripe | 97/84 | Plum |
| 1302 | Sage Tweed | 5396/97 | Charcoal Tweed Stripe | 986/106 | Textured Beige |
| 1330/512 15/1 | Carbon Stitch Beige | 5397/97 5398/107 | Grey / Black Graduated Carbon Blue Blend | 986/15 | Textured Light Grey |
| 15/14 | Raw | 5398/930 | Dune / Brown Stripe | 986/727 | Textured Pebble Grey |
| 15/79 | Stone | 5399/107 | Dark Grey Tweed | 900/12/ | lextured repole drey |
| 4015/91 | Raw Speckled | 5399/15 | Light Grey Stripe | H | Jak |
| 407/11 | Burgundy Tweed | 5399/52 | Sesame Tweed Stripe | H | CUROIR |
| 407/13 | Blue Tweed | 5399/94 | Stone / Grey Tweed | 11 | AWAINGS & SOCIAL SCREENS |

MOTORIZATION & AUTOMATION



Sunair is proud to offer the full line of Somfy motors and controls for our awnings and screens program SOMFY RTS features motors with an integrated radio receiver that allows you to operate the awning by remote control with a wall mounted or hand held remote or by smart phone device. With a simple click of a button on your remote, the awning or shade will extend or retract automatically. The manual override Sunea motor is ideal for awnings and the Altus motors is ideal for exterior screens. Each motor can be configured with a cord & plug which can simply be plugged into your patio outlet. They are available in 11',17', & 23' lengths.




Twist & Lock Fast Connector Solution for 500 Series Motors

Available 500 Series Motor cable options Q4 2019

- Optional LT50 pigtails :
 - 1.6FT SJTW pigtail with LT50 plug on one end & FC on the other
 - 4 conductor version for Wired motors
 - 3 conductor version for RTS & SDN motors
- Optional extensions in various lengths for both 4 & 3 conductor cables.
 - same extensions for all AC motors Sunea, Dia. 40 & 50 ranges
 - interior & exterior rated
 - simplify our offer and standardize going forward with the possibility to totally eliminate the Anderson connector
- Version 4 Conductors (for WT motors mechanical LSUs)

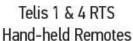


• Version 3 Conductors (for RTS & SDN motors - electronics LSUs)



AVAILABLE BATTERY OPERATED REMOTES







Telis 16 RTS Hand-held Remote

One (1) through (16) channel hand held or wall mounted remotes are available. Remotes are available in different colors to suit your style, please inquire.

Telis hand-held remotes offer convenient and simple operation of every type of motorized application. Channels help organize the motorized products that are operated. Single channel remotes can operate one individual product or one group of motorized products. Multiple channel remotes can handle groups of motorized products.



Telis 1 Chronis RTS Timer



DecoFlex WireFree™ RTS Wall Switches



Telis 1 Patio for exterior use



Smoove® 1 RTS Surfact Mount Wall Switch

AVAILABLE SENSORS & CONTROLS





EOLIS 3D WIREFREE™ RTS

Wind sensor for lateral Arm Awnings only

The Eolis 3D WireFree™ RTS Wind Sensor is a wireless, battery powered wind sensor that will automatically retract an awning based on wind generated movements.

SOLIRIS RTS 24V KIT
Sun & Wind Sensor

The Soliris RTS Sun and Wind Sensor automatically controls your RTS motorized products based on current weather conditions.



ONDEIS® WIREFREE Sun & Rain Sensor

The Rain Sensor is a solar-powered combined rain and sun sensor compatible with Radio Technology Somfy® motorized exterior products, including awnings and screens.

The Somfy myLink™ is a simple device that turns your smartphone or tablet into a sophisticated remote control for motorized products featuring Radio Technology Somfy®, allowing you to operate them whether you're home or not. Combine all the benefits of Somfy's RTS hand-held remotes and timers in a convenient app.











Sunis & ThermoSunis Indoor WireFree™ RTS Sensors



SOMFY MOTOR WIRING



Radio Technology Somfy

Radio Technology Somfy® (RTS) allows wireless radio control of motorized applications via the RTS family of controls.

Optional molded plug is available for "awning" motors only



All Somfy Motors are UL and CSA Recognized

 All SOMFY motors are UL Recognized and can be found under the following file numbers:

E60495, E60888, E63714








The three (3) wire cords can be wired in parallel and can be ordered with a molded plug to simply plug into an exterior **UL** approved GFI outlet. The standard four (4) wire cords must be wired with a traditional toggle wall switch. Screens can not be ordered with molded plugs on the end.

Type of power cable RTS plug in capable motor cord

RTS 120V AC / 60Hz 3 conductor cable



Type of power cable

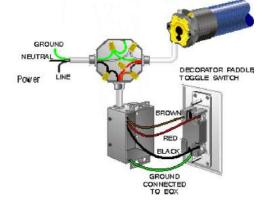
Hardwire motor cord

Wired 120V AC / 60Hz 4 conductor cable



white = neutral red = direction 1 black = direction 2 green = ground

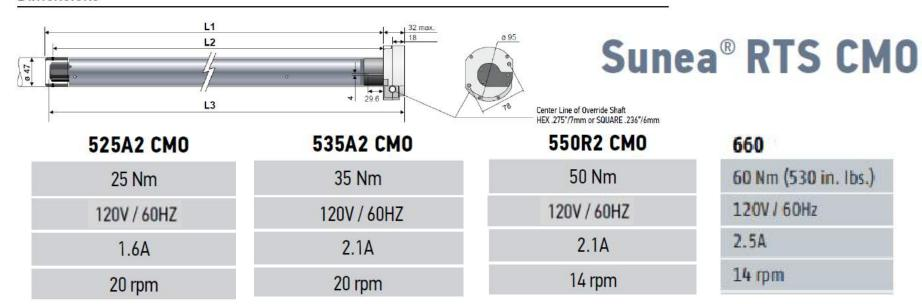
Hardwired motors with a wall switch



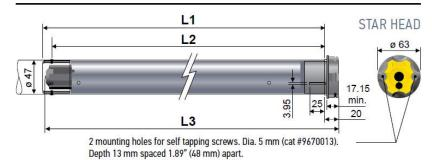




Dimensions



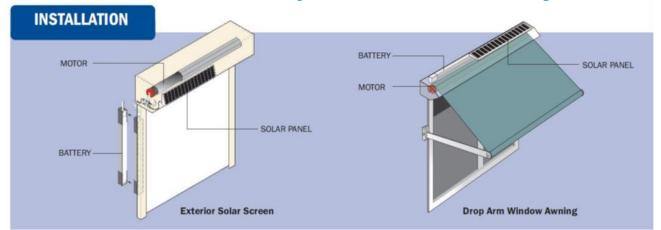
Dimensions



LT50 Altus® RTS

| 506 | 510 | 525 | 535 | 550 |
|-------------|-------------|-------------|-------------|-------------|
| 6 Nm | 10 Nm | 25 Nm | 35 Nm | 50 Nm |
| 120V / 60HZ |
| 1.1A | 1.3A | 1.6A | 2.1A | 2.1A |
| 38 rpm | 38 rpm | 20 rpm | 20 rpm | 14 rpm |

Autosun solar powered motor for COMBI





The Simu solar powered motor can be utilized with smaller sized exterior solar screens and our small Combi window awnings. The available screen models are the SC2000, SC3000, and SC4000 models with standard track or cables up to 14 ft. wide (Please see your Sunair dealer for options and limitations). This battery powered motor does not require a hardwiring or an electrician. The motor kit comes with a solar panel and can be ordered optional with a rechargeable battery pack. You must add a hand held remote to operate.






Notes

Note: Sunair® reserves the right to change engineering, specifications and prices without notice.

Images and Illustrations in the catalog may vary from digital and printed manuals.









MARYLAND LOCATION

Mailing: P.O. Box 1068 Shipping: 7785 Rt. 175

Jessup, MD 20794

Toll Free 800 - 548 - 0408

Phone: 410 - 799 - 1145

Fax: 410 - 799 - 5584

ARIZONA LOCATION

Mailing: Same as Jessup

Shipping: 3807 West Thomas Rd.

Phoenix, AZ 85017

Toll Free 877 - 272 - 3920

Phone: 602 - 272 - 3920

Fax: 602 - 272 - 3925

www.sunairawnings.com

info@sunairawnings.com